Hochschule Bremen City University of Applied Sciences

×

0

0



ę

D 1

How to survive in the digital jungle: Getting started



Content

- 1 Campus Management System Campus (CampInO)
- 2 Activation of the RZhsb account
- 3 Services relevant to your studies
 - Learning Management System (LMS) AULIS
 - Exam Management System (CampInO and QIS)
 - Webmail
 - Shibboleth: Single Sign On (SSO)
 - WLAN: eduroam with easyroam
- 4 Campus HSB App Student ID card and semester ticket



1. Campus Management System (CampInO)



Campus Management System (CampInO)

We call the campus management system at HSB CampInO.

CampInO is an acronym and stands for Campus Information Online.

It is important for all enrolment and study service relevant topics and you have applied there for the semester.

You can find all kinds of notifications there or submit applications. But that's not so important for you.

Part of the examination/module registration also takes place there. More on this later.

We now need this for account activation.







2. Activation of the RZhsb account



Activation of the RZhsb account

It is necessary to turn an applicant account into a complete RZhsb account.

At the moment you can login with the applicant account in CampInO. However, this account will be <u>deleted</u> soon and was only needed for the application.

Your applicant account always starts with <u>moveon</u> followed by a combination of letters and numbers:

moveon_ABCD1234

The correct HSB account still needs to be activated, which we will do in the following step. The correct account name usually consists of the first letter of the first name and the surname:

Luca Doe --> Idoe





6



Activation of the RZhsb-account

The following two things are required to activate the account:

- Application number
- Private e-mail address (Enrolment-Address)

Both required values can be taken from the CampInO.

- 1. Navigate to the account activation page (QR code)
- 2. Enter both values and press send. You will receive a unique code if the email address is correct. If not, please also check your spam folder or the email is not the correct one.
- 3. At the same time, you will be redirected to another page. Please re-enter your application number and the code you received.







Activation of the RZhsb-account

- 4. Then assign a new password. This must contain at least **one upper** and **lower case** letter, as well as a **number** and **special characters**.
- If everything went well, the user name will be displayed below. This together with the password is the access to the HSB systems
- 6. A PDF is also available for download. Please download and save it. It contains all the important information about the account.

Synchronisation with all systems takes about 15 minutes. After that, all HSB services should be available to you.





8



3. Relevant Services



Learning Management System (AULIS)

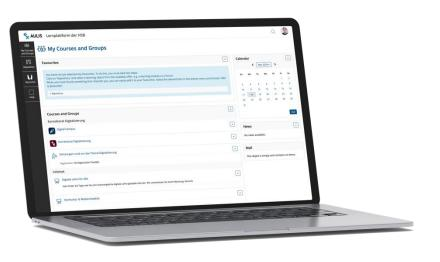
Our learning platform or Learning Management System at HSB is called **AULIS**.

AULIS stands for "Arbeitsumgebungen für das Lehren und Lernen in Interntbasierten Systemen"

Here you can join courses and groups and usually receive all important documents, scripts or information from the lecturers.

Every lecturer works differently with AULIS, so it is impossible to say in general terms what you can expect.

But one thing is certain, you will be informed about the way in which the lecturer works and will be taken along with them





Exam Management System

At HSB, you have to register for your modules and exams in the first three weeks of the lecture period.

The new system is integrated into CampInO and is available for all faculties.

Due to a system change, certain degree programmes may not be able to register.

If you have any problems or questions, please contact the relevant module lecturers and/or DIOs









Webmail

Most official communication takes place via your HSB email.

It is therefore important that you check your e-mails regularly.

So that you are always up to date you can either

- Integrate the e-mail into a mail programme of your choice or
- Set up a forwarding or
- Retrieve emails via our responsive webmailer



https://t1p.de/gbizdh





Shibboleth Single Sign On (SSO)

For some services that are not operated by HSB, it may be necessary to log in via Shibboleth Single Sign On (SSO).

The same access data as for AULIS or Webmail must be entered there

Sometimes it may be necessary to select the institution beforehand. Please search for: **City University of Applied Sciences Bremen**





WLAN: eduroam with easyroam

The WLAN for everyone is eduroam.

If not already done, all persons whose home institution also has an eduroam can automatically connect to our eduroam.

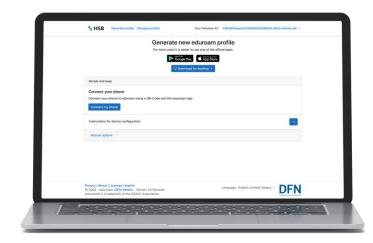
All others still need to install client certificates so that they can connect.

This is very easy with easyroam. There is an app for Android, iOS and Windows that makes it super easy to set up.

Just download the app and follow the instructions.



https://t1p.de/hsb-wlan





WLAN: eduroam with easyroam

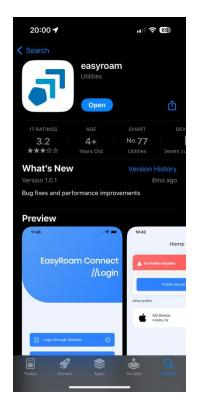
Download the easyroam app form the App Store or Google Play











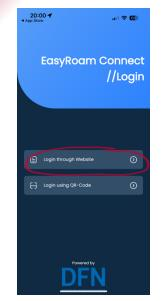


https://t1p.de/hsb-wlan





WLAN: easyroam





Search at home institution for Bremen and select City University of Applied Sciences Bremen

easyroam.de

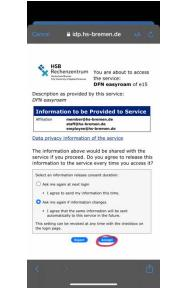
easyroam

Please choose your home institution

//Wayf

Cancel	🔒 idp.hs-breme	en.de 🔺	5 A	
	HSB Rechenze Hschschule Bremen City University of App			
Logi	n to DFN easyroam			
User	name			
Pass	word			
••	•••••			
0.	on't Remember Login			
	lear prior granting of permissi se of your information to this			
	Login			
DFN	easyroam			
> For	got your password?			
> Nec	d Help?			
<	>	_	Û	

Log in via the SSO and your RZhsb account



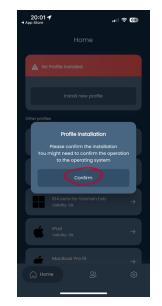
You will be redirected to an overview page that shows you what information is shared with the service. Confirm this and continue.



WLAN: easyroam



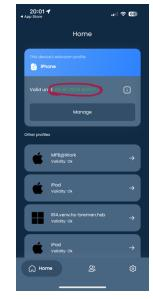
Install a new profile by clicking on it in the upper part. As a rule, no certificates should be listed in the lower part of the app.



Confirm the installation of the certificate. You may also need to confirm this again. Wait a little while, as it takes a moment.



Join the eduroam wifi. This should complete the setup successfully and you should now have access to the Wi-Fi.



At the end you should see the profile. If this is the case, everything has been done correctly.



4. Campus HSB App



Campus HSB App

Introduction in the winter semester 2024/25

Replaces the previous paper versions of the student ID and the semester ticket

Further functions are planned

Available for iOS and Android (you can use the QR code to download)

Enrolment and BAföG certificates can still be downloaded from CampInO.





https://t1p.de/campus-app



Need help?

For everything concerning the RZhsb account, such as mail, wifi or forgotten passwords, please contact: rzhsb-service@hs-bremen.de

For problems with module registration or questions about CampInO: <u>campino-service@hs-bremen.de</u>

For problems or questions about AULIS: <u>mmcc@hs-bremen.de</u>

For problems or questions about the Deutschlandsemesterticket (Train Ticket): <u>asta-studentischebelange@hs-bremen.de</u>



Have a great time in Bremen and at the HSB!